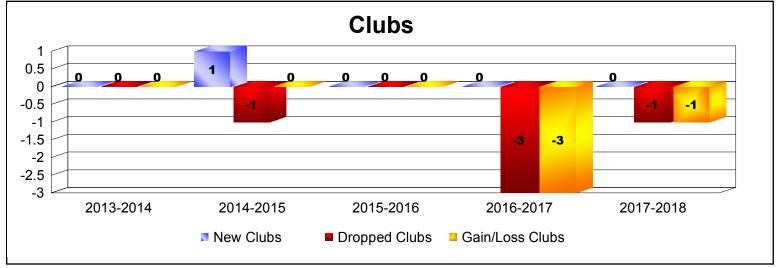
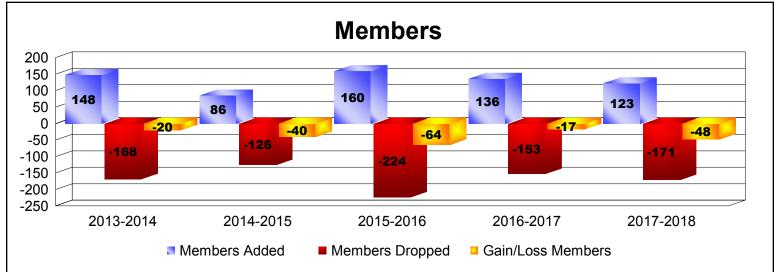
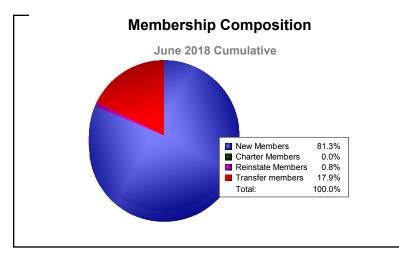
District 114 O

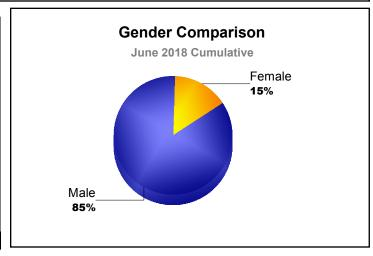
As of June 2018 Cumulative

Year	New Clubs	Dropped Clubs	Gain/ Loss Clubs	New Members	Charter Members	Reinstate Members	Transfer Members	Total Member Added	Total Members Dropped	Gain/ Loss Members
2013-2014	0	0	0	134	1	1	12	148	-168	-20
2014-2015	1	-1	0	59	23	0	4	86	-126	-40
2015-2016	0	0	0	131	4	4	21	160	-224	-64
2016-2017	0	-3	-3	121	0	0	15	136	-153	-17
2017-2018	0	-1	-1	100	0	1	22	123	-171	-48
Average	0	-1	-1	109	6	1	15	131	-168	-38









MBR0065 Page 1 of 1 8/27/2018 9:22:41AM